
# Immerse Yourself in the Warmth and Style of Knitting Patterns for Shawl and Sweater Pairs

Embrace the cozy embrace of winter with a symphony of knitted creations that will elevate your wardrobe to new heights. Delve into a world of patterns designed to create harmonious pairings, where shawls and sweaters intertwine in an exquisite dance of warmth and style.

### Shawl and Sweater Pairings: A Match Made in Heaven

Knitting shawls and sweaters in complementary patterns offers a myriad of benefits. The symmetry between these garments allows for seamless transitions, effortlessly elevating your outfit to chic sophistication. Choose patterns that feature similar motifs or color palettes to create a cohesive ensemble that exudes effortless elegance.



#### **Design Doubles: Knitting Patterns for Shawl and**

Sweater Pairs by Michael Foley

★ ★ ★ ★ ★ 4.7	out of 5
Language	: English
File size	: 52822 KB
Text-to-Speech	: Enabled
Screen Reader	: Supported
Enhanced typesetting	g: Enabled
Print length	: 128 pages



The Art of Layering: Versatile Combinations for Every Occasion

The beauty of knitting shawl and sweater pairs lies in their versatility. Layer them together for ultimate warmth and style on chilly days, or wear them separately to complement any outfit. Shawls can be draped elegantly over shoulders, providing a cozy touch to casual attire or adding a touch of drama to formal wear. Sweaters, on the other hand, serve as versatile staples that can be dressed up or down, making them perfect for a wide range of occasions.

## Pattern Inspiration: Embark on a Creative Journey

Unleash your creativity and embark on a knitting adventure with the following pattern inspirations:

- Lace Filigree Shawl and Cable-Knit Sweater: Delicate lace motifs dance across this ethereal shawl, creating an intricate tapestry that complements the cozy warmth of a cable-knit sweater.
- Chunky Ribbed Shawl and Oversized Knit Sweater: Indulge in the cozy embrace of oversized knitwear with this chunky ribbed shawl and matching sweater. The rhythmic ribbing adds a touch of textural interest, creating a soft and inviting ensemble.
- Aran Stitch Shawl and Fair Isle Sweater: Embrace the traditional charm of Aran stitchwork in this intricately patterned shawl. Pair it with a vibrant Fair Isle sweater, showcasing a festive blend of colors and motifs.
- Geometric Shawl and Striped Sweater: Play with geometric shapes in this angular shawl, featuring bold stripes and motifs. A coordinating striped sweater adds a playful touch, creating a contemporary statement.

 Crochet Shawl and Lace-Embroidered Sweater: Explore the versatility of crochet in this delicate shawl. Its intricate stitches and airy construction complement the feminine elegance of a lace-embroidered sweater.

## Selecting Yarns for Ultimate Comfort and Style

Choosing the right yarn is essential for creating comfortable and stylish shawl and sweater pairs. Consider the following yarn properties:

- Fiber Content: Wool, cashmere, and alpaca yarns offer exceptional warmth and softness, while cotton and linen provide breathable options for milder climates.
- Weight: Choose yarn weights that complement the intended use.
  Bulky yarns are ideal for cozy sweaters, while lace or fingering weight yarns create delicate shawls.
- Texture: Explore different yarn textures to add depth and interest to your creations. Cables, ribs, and bobbles create a tactile experience, while smooth yarns lend a classic elegance.
- Colors: Experiment with a range of colors to suit your personal style.
  Solid colors create a sophisticated base, while variegated yarns add a touch of whimsy and playfulness.

# **Knitting Techniques for Exquisite Details**

Mastering specific knitting techniques can elevate your shawl and sweater pairs to new heights:

 Cable Stitch: Intertwined loops create intricate patterns that add depth and dimension.


- Lace Stitch: Fine and delicate stitches form airy and intricate designs, perfect for creating ethereal shawls.
- Fair Isle Stitch: Small, multicolored motifs are stranded together to form traditional patterns.
- Crochet Stitch: Use a hook to create a variety of textured stitches and shapes, adding depth and interest.
- Blocking: Wetting and shaping the finished pieces helps to refine their shape and define the stitch patterns.

### **Styling Tips for Effortless Elegance**

Once you've knitted your shawl and sweater pair, here are some tips for styling them with confidence:

- Accessorize with a Belt: Cinching a sweater with a belt adds shape and definition to the ensemble.
- Layer with a Dress: Wear a cozy shawl over a dress for an elegant and warm combination.
- Experiment with Different Drapes: Play around with different ways to drape your shawl, creating different silhouettes and styles.
- Add a Touch of Color: Introduce a pop of color through your shawl or sweater to brighten up your outfit.
- Mix and Match Patterns: Feel free to experiment with different patterns within the shawl and sweater pair to create a unique and eclectic look.

Knitting patterns for shawl and sweater pairs offer a boundless realm of warmth and style. Whether you're a seasoned knitter or just starting your journey, embrace these patterns and embark on a creative adventure. Explore different yarns, master new techniques, and unleash your creativity to create exquisite garments that will elevate your wardrobe to new heights. Let the harmonious interplay of shawls and sweaters become a testament to your passion for knitting and a cozy companion for the seasons to come.




#### **Design Doubles: Knitting Patterns for Shawl and**

Sweater Pairs by Michael Foley

****	4.7 out of 5
Language	: English
File size	: 52822 KB
Text-to-Speech	: Enabled
Screen Reader	: Supported
Enhanced typesetting : Enabled	
Print length	: 128 pages





# The Texas Colorado River: A Vital Resource for Central Texas Sponsored by the Meadows Center for Water and the Environment

The Texas Colorado River is an 862-mile-long river that flows from West Texas to the Gulf of Mexico. It is the longest river in Texas and the 18th-longest river in the...



# Crochet Irish Projects For Beginners: A Comprehensive Guide to the Art of Traditional Lace

Crochet Irish lace, with its intricate patterns and delicate textures, is a captivating form of fiber art that has graced the world of fashion and home decor for centuries....